

Energy saving potential and energy audit of a faculty building at Marmara University in Türkiye

T. Sönmez¹, S. Varbak Neşe¹, B. Çalış Uslu², A. N. Akpolat^{1,*}, E. Dursun¹

¹ Department of Electrical-Electronics Engineering, Faculty of Technology, Marmara University, Istanbul, Türkiye ² Department of Industrial Engineering, Faculty of Engineering, Marmara University, Istanbul, Türkiye

ARTICLE INFO	ABSTRACT
Article Type: Research Article Article History: Received: 25 July 2022 Revised: 23 August 2022 Accepted: 28 September 2022 Published: 30 October 2022 Editor of the Article: M. E. Şahin	According to the Council of Higher Education's records in 2022, one hundred thirty-one public universities operate in Turkiye. If the energy efficiency in faculty buildings is improved by 20%, 1.458 million U.S. dollars savings per year would be possible. This paper presents the energy profile and energy audit of the Faculty of Technology at Marmara University, in Istanbul Türkiye. The energy efficiency opportunities for faculty building are investigated depending on the energy audit results. The fact that the faculty building is uninsulated therefore this situation causes severe energy losses. The annual heating energy requirement of this university building, which has an average construction area of 15,000 m ² , is 297,728 kWh. Only an average of 56,987 kWh in fuel consumption and up to 20% energy savings can be achieved with thermal insulation. However, when the
<i>Keywords:</i> Energy audit, Marmara University faculty	the annual savings amount is \$6,198. The results of this study enable search of
	existing lighting fixtures are replaced with Light Emitting Diode (LED) fixtures, the annual savings amount is \$6,198. The results of this study enable search of
building, Energy efficiency, Heating energy, Lighting energy	sustainable solutions for reducing energy consumption and improving energy audits for faculty buildings.

Cite this article: T. Sönmez, S. Varbak Neşe, B. Çalış Uslu, A.N. Akpolat, E. Dursun, "Energy saving potential and energy audit of a faculty building at Marmara University in Turkiye," *Turkish Journal of Electromechanics & Energy*, 7(2), pp:67-76 (2022).

1. INTRODUCTION

With the population rising in the world, the need for energy is also increasing, continuously. We have been facing a time when global warming is on the agenda, and natural energy resources are rapidly consumed. The most important question to ask is whether we need new energy sources or we need to use existing energy sources more efficiently. The answer to this problem is critical regarding the sustainability of energy. Türkiye's Energy Efficiency Strategy Plan for 2012-2023 aims to reduce the amount of energy consumed per unit of Gross Domestic Product (GDP) in Türkiye by at least 20% compared to 2011 levels [1, 2]. Türkiye's energy import dependency, mainly on oil and natural gas, is increasing due to this growing energy demand. The installed power generation, gross generation, and net electricity consumption in Türkiye are shown in Figure 1(a). Electricity generation and distribution accounted for 42.4%, the manufacturing industry 38.4%, transportation and storage sector 9.5%. The share of the industry in GDP in 2016 was 19.7% value of approximately 511 billion Turkish Liras (TL). In Türkiye, the percentage of industry in final energy consumption was 32.5%, with 8% - 44% saving potential in 2015 [3]. Annual average earnings are ~ 20 Million tons of oil equivalent (TOE) (~ 7 Billion USD).

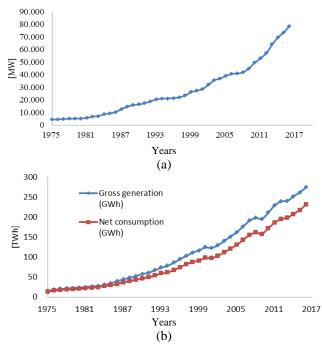


Fig.1. (a) The installed power generation, (b) gross generation, and net consumption of electricity in Türkiye [4].

Turkish Journal of

As of 2016, the total number of buildings in Türkiye is 9.1 million [3]. Residential buildings in Türkiye constitute 86.8% of the total building.

Türkiye's total annual natural gas consumption is around 48.7 million cubic meters. 19.1% of this is consumed in residential buildings [6, 7]. Energy efficiency in buildings is the reduction of energy consumption per unit of service or product without lowering living standards and service quality in buildings [8]. Energy saving and energy efficiency are different concepts. Reducing energy consumption can be saved, but maintaining or increasing product and service quality while reducing energy consumption is energy efficiency. In Türkiye, thermal insulation requirements for buildings with TS 825 standard is predicated by

the Institute of Turkish Standards [9]. Furthermore, BS EN ISO 6946:2017 standard is utilized for buildings located in Europe.

Furthermore, energy efficiency does not necessarily have to be achieved through technological transformations [10, 11]. There is also a need for legal regulations that promote energy efficiency and accelerate sectoral change. Using energy efficiently is the fastest and lowest-cost solution for reducing greenhouse gas emissions. The energy audit is designed to identify energy-saving potentials, energy wastes, and greenhouse gas emissions, as well as technical and economic aspects of their associated rehabilitative or preventive measures [12]. As shown in Table 1, net electrical energy consumption has been increasing for years [4, 5].

Table 1. Distribution	(%)) of net electricit	v consumption	bv sectors i	n Türkive [5].	
	(/ 0	,	<i>j</i> • • • • • • • • • • • • • • • • • • •	- j		

Year	Total (GWh)	Household	Commercial	Government	Industrial	Illumination	$Other^{(1)}$
2012	194,923	23.3	16.3	4.5	47.4	2.0	6.5
2013	198,045	22.7	18.9	4.1	47.1	1.9	5.3
2014	207,375	22.3	19.2	3.9	47.2	1.9	5.5
2015	217,312	22.0	19.1	3.7	47.6	1.9	5.7
2016	231,204	22.2	18.8	3.9	46.9	1.8	6.4

(1) It includes consumption in agriculture, livestock, fishery sector, municipal water abstraction pumping facilities, other public services, etc.

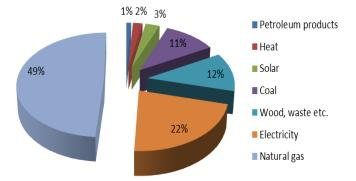


Fig.2. Distribution of energy consumption in buildings by fuel type in Türkiye, 2016 [4].

Energy consumed in the buildings in 2016 increased by 36.8% compared to 2000 and reached 19.7 million TOE as shown in Figure 2. When the energy consumed in buildings is examined according to their usage areas, consumed energy for space heating seems to have a significant share. The energy used for space heating in 2000 corresponds to 68.7% of the total energy consumed in houses, but in 2016 this proportion has decreased to 59.9%. According to the European Union countries in 2015 energy consumption in residential areas was 67% of the energy consumed, 13% in water heating, 15% in electrical appliances & lighting, and 5% in cooking [13]. The ever-increasing energy consumption in public offices indicates that the current energy needs to be used more efficiently.

On the other hand, a simulation has been performed to investigate the annual electrical energy consumption for this faculty building and the calculations reflect that the annual savings value of faculty buildings' electrical consumption is approximately 90,298 kWh of energy [14]. Similarly, to balance the rate of energy demand, energy consumption efficiency is crucial and necessary for an energy audit, which is analyzed for calculating the level of energy consumption of a building at Diponegoro University Campus [15].

In public buildings in 2015, the number of schools providing preschool education in Türkiye was 26,972. The number of primary schools is 27,544, the number of secondary schools is 16,969, the number of high schools is 3,955, the number of vocational high schools is 5,106, and the number of faculties is 2,748. The total number of schools is around 83,294 [3]. The university buildings show dynamic properties in terms of energy consumption because of the number of students, laboratories, classes, offices, and 7/24 life. Therefore, they have enormous energy-saving potential. According to a study supported by the general directorate of renewable energy of the Republic of Türkiye Ministry of Energy and Natural Resources, the annual electricity savings of four different universities in Türkiye was 792.33 Tons of Oil Equivalent (TOE) between 2014 and 2015.

Energy-efficient buildings need to be passed down without sacrificing the quality of education. Therefore, effective use of energy in university buildings is essential in terms of sustainable energy and continuing this culture and education in the future professions of the students who are studying in these buildings [16]. Similarly, sizing and technical study analysis for a specific area have been performed by a solar photovoltaic-thermal system to pay attention to students' awareness in this field [17].

In this context, we have only calculated to clarify researchers' awareness of improving energy audits and consumption by evaluating the faculty building. We have determined the situation of heating energy requirements. Thus, we have emphasized the energy audit and insolation requirements for a faculty building by calculating energy audits based on the TS 825 standard.

This paper is organized as follows. The energy profile of the Marmara University Faculty of Technology is shown in Section 2 of this paper. Then, in Section 3, the annual heating energy required by the faculty building is calculated within the framework of the national standard TS 825 and international standard ISO 10456. Finally, the results of the lighting audit of the faculty building are shown in Section 4. Lastly, the concluding remarks are given in Section 5.

2. ENERGY PROFILE OF MARMARA UNIVERSITY

Marmara University has 14 campuses scattered on the Asia and European sides of Istanbul. It is one of the most prominent universities in Türkiye, regarding the number of students and academic personnel. Göztepe Campus is the second largest campus of Marmara University. Marmara University Göztepe Campus has six faculties, four colleges, and five institutes with an area of 153.394 m² [18]. Göztepe campus is located in the Kadıköy district of Istanbul. Geographical coordinates are 40 ° 59 'North latitude, 29 ° 3' East longitude, 40 m above sea level, UT +2 hours. The Göztepe Campus layout plan is shown in Figure 3. The Faculty of Technology, where we conduct the energy audit that is the subject of this study, is shown in Figure 3.



Fig.3. Faculty buildings of Göztepe Campus [18].

A total of 28 feeders and five transformers provide electrical energy within the university's campus. The electricity consumption of Marmara University between 2012 to 2014 is shown in Figure 4.

A total of four electricity meters measure the energy consumption of the Göztepe Campus. Two meters are in the rector shipbuilding, one in the Atatürk Faculty of Education and the other in the Faculty of Technology. The energy measurements of these electricity meters and the yearly average electricity bills are shown in Table 2 below.

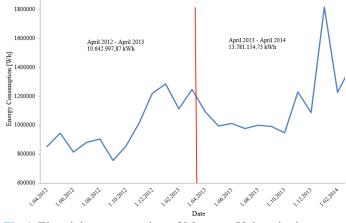


Fig.4. Electricity consumption of Marmara University between 2012 to 2014.

Table 2. Electrical energy profile of Göztepe Campus.

Location of Electricity Meter	Installed Power (kW)	Annual Average Energy Consumption (MWh)	Annual Average Electricity Bill (U.S. Dollars)
Rectorship Building	1000	2428.848	192849.731
Rectorship Building	116.66	332.925	2643.41
Atatürk Faculty of Education	833.33	430.864	34210.532
Faculty of Technology	1260	683.948	54305.23
Total	3209.99	3876.586	284008.90

2.1. Energy Profile of Faculty of Technology

Within the Faculty of Technology, there are six departments for education and training activities, including electrical & electronics engineering, mechanical engineering, textile engineering, mechatronics engineering, computer engineering, metallurgical, and materials engineering. The Faculty of Technology's building is shown in Figure 5.

The building was constructed in 1976 that has a footprint of $14,733.02 \text{ m}^2$. Detailed information about the faculty building is shown in Table 3.

Table 3. General information about the faculty building [14].

Info	Unit
Construction date	1976
Enclosed volume	44123.47 m ³
Total area	14733.03 m ²
Number of classrooms	18
Number of laboratories	65
Laboratory area	4937 m ²
Number workshops	14
Number of employees	144
Number of students	1590
Heating system	Central
Cooling system	Air Condition
Annual electricity consumption	683,948.20 kWh
Annual water consumption	7500 m ³



Fig.5. (a) Overview of Göztepe Campus, Marmara University, (b) Faculty of Technology's building.

3. THE CALCULATION OF THE ANNUAL HEATING ENERGY REQUIREMENT OF THE FACULTY BUILDING

As is the case in all buildings, when energy audits are being carried out in buildings used for educational purposes, it is necessary to calculate the heating energy needed and determine whether this requirement is met. When calculating the heating energy requirement of the building, it is needed to consider some factors [19]. These factors are building characteristics, heating system features, inner climatic conditions, external climate conditions, internal heat gain sources, and solar energy. Building characteristics are consisting of heat losses via conduction, convection and ventilation, and thermal capacity [20]. Especially the control system and heating system response time to the changes in the heating energy requirement [21]. The temperature values required by the building users are changed in inner climatic conditions at different parts of the building and at different times of the day [22]. External climate conditions are outside temperature, direction, and wind intensity [23]. Internal and external climatic conditions and weather conditions for the Faculty of Technology at Marmara University are given in Tables 4-5, respectively. Apart from the heating system, various devices and people are used for purposes such as internal heat sources, which contribute to heating, food cooking, hot water acquisition, and lighting [24]. The quantity of solar energy directly reaches the space heated by transparent building elements such as windows [25]. In the calculation method specified in this International Standard ISO 10456 and TS 825, heat losses through conduction, convection, and ventilation, internal heat gains, and solar energy gains are taken into account [26, 27].

Measurement dates	Interior temperature-Ti (°C)	Exterior temperature- Te (°C)	Average sunshine duration (hours)	The average number of rain days	Mean monthly rainfall (mm)	Ti-Te
01-Jun-17	23.8	21.4	10.4	6.1	35.9	2.4
01-Jul-17	22.8	23.8	11.3	4.2	32.5	-1
01-Aug-17	22.8	23.8	10.4	4.9	40.1	-1
01-Sep-17	20.9	20.1	8.2	7.4	60	0.8
01-Oct-17	21.8	15.7	5.4	11.2	87.8	6.1
01-Nov-17	24.1	11.7	4	13	122.7	12.4
01-Dec-17	28.7	8.2	2.5	17.2	815.2	20.5
01-Jan-18	22.8	7.5	2.9	17.3	106	15.3
01-Feb-18	22.5	8.5	3.6	15.2	77.7	14
01-Mar-18	21.5	10.8	4.6	13.8	71.4	10.7
01-Apr-18	18.3	14.3	6.5	10.3	45.9	4
01-May-18	18.8	17.7	8.8	8	34.4	1.1

Table 4. Climatic conditions for the Faculty of Technology at Marmara University.

Month	Air temperature (°C)	Relative humidity (%)	Precipitation (mm)	Daily solar radiation- horizontal (kWh/m2/day)	Atmospheric pressure (kPa)	Wind speed (m/s)	Heating degree days- 18°C (°C-d)	Cooling degree days-10°C (°C-d)
January	6	78.20%	119.07	1.68	98.4	4.9	372	0
February	5.6	76.20%	113.34	2.45	98.3	4.9	347	0
March	7.5	74.50%	95.03	3.65	98.1	4.7	326	0
April	12	71.60%	68.88	4.82	97.9	4.1	180	60
May	16.8	70.50%	45.07	6.27	97.9	4.2	37	211
June	21.6	67.30%	34.84	7.21	97.8	4.1	0	348
July	24.3	66.40%	20.97	7.30	97.8	5	0	443
August	24.3	68.30%	31.68	6.41	97.8	5.1	0	443
September	20.8	69.40%	59.73	5.01	98.1	4.4	0	324
October	16.2	75.20%	101.48	3.14	98.4	4.5	56	192
November	11.3	76.90%	111.04	1.91	98.4	4.5	201	39
December	7.8	78.50%	154.69	1.38	98.4	5.1	316	0
Annual	14.6	72.70%	955.82	4.28	98.1	4.6	1.835	2061

Table 5. Weather conditions for the Faculty of Technology at Marmara University

$$Hi = \sum AU + 1U1$$

$$\begin{split} & \sum AU = U_DA_D + U_pA_p + 0.8U_TA_T + 0.5U_tA_t + U_dA_d + \\ & 0.5U_{dsic}A_{dsic} \end{split}$$

$$Hh = p. c. V' \tag{3}$$

$$H = Hi + Hh \tag{4}$$

$$V_{\chi} = \frac{V_h n_{50} e}{1 + \frac{f}{e} \left[\frac{V_S - V_E}{V_h n_{50}} \right]^2}$$

(1)
$$V' = V_0(1-\beta) + (V_f + V_x)\beta$$
 (6)

$$\Phi g.ay = \sum ri.month.gi.month.li.month.Ai$$

(7)

(2) Where, the abbreviations used for Equations 1-7, the values used in this
(3) study. All of the variables and equations are taken by the TSE 825 standard, as also can be seen in Table 6. Furthermore, the solar heat
(4) parameters are shown in Table 7 in terms of average solar radiation for different directions, window areas for different directions and solar heat
(5) gain through the windows.

	Parameters	Unit	· • •	Parameters	Unit
Hi	Heat loss through conduction	10986.67 W/K	Hh	Ventilation heat loss	447843.5026 W/K
UD	Heat transfer coefficient of exterior wall	0.53 W/m ² K	ρ	Air density	1.184 kg/m ³
AD	Exterior wall area	6337.54 m ²	с	Specific heat capacities of air	1006 J/kgK
$U_{\rm P}$	Heat transfer coefficient of window	$1.80 \text{ W/m}^2\text{K}$	V'	Volume airflow rate	375.99 m ³ /h
Ap	Window area	531.57 m ²	V_h	Ventilated volume	44123.47 m ³
UT	Heat transfer coefficient of ceiling	$1.30 \text{ W/m}^2\text{K}$	n50	Air change rate	4
A_{T}	Ceiling area	m ²	f	Open surface coefficient	20
Ut	Heat transfer coefficient of floor	W/m ² K	e	Building class	0.04
At	Floor area	m^2	Vs	Air intake	0.33 m ³ /h
Ud	Heat transfer coefficient of floor	W/m^2K	Vx	Additional volumetric air change due to wind effect	7059.76 m ³ /h
A_d	Floor area in contact with outside air	m ²	Vo	Volumetric air change when the ventilation are not working	23.95 m ³ /h
TT	Heat transfer coefficient of building	W/m ² K	0	E	0.05
Udsic	Structures in contact with indoor Environments at low temperatures	W/m ² K	β	Fans running time rate	0.05
	Area of building structures in		$V_{\rm f}$	Volumetric air change when	5 m ³ /h
A_{dsic}	contact with indoor environments at low temperatures	m ²		the ventilation is working	
			1		

	0	Solar Radiat Directions (ion at Different W/m ²)	Window 1	Solar Heat Gain Through The Windows (W)			
Months	I (South)	I (North)	I (West/East)	A (West)	A (North)	A (East)	A (West)	Фg.ay
01-Jun-17	94.88	83.44	121.19	1962.84	1961.98	1372.7	1373	245769.5712
01-Jul-17	93.29	81.17	117.28	1962.84	1961.98	1372.7	1373	239177.8642
01-Aug-17	94.6	72.58	105.22	1962.84	1961.98	1372.7	1373	222115.5815
01-Sep-17	90.47	56.29	80.59	1962.84	1961.98	1372.7	1373	183345.8227
01-Oct-17	83.38	39.02	58.61	1962.84	1961.98	1372.7	1373	144411.6729
01-Nov-17	66.8	25.58	40.39	1962.84	1961.98	1372.7	1373	105193.4349
01-Dec-17	63.57	21.22	35.83	1962.84	1961.98	1372.7	1373	95324.17874
01-Jan-18	71.87	24.56	41.46	1962.84	1961.98	1372.7	1373	109113.2142
01-Feb-18	85.09	35.42	55.75	1962.84	1961.98	1372.7	1373	140250.2984
01-Mar-18	96.61	51.3	76.88	1962.84	1961.98	1372.7	1373	180492.8265
01-Apr-18	84.24	65.33	89.18	1962.84	1961.98	1372.7	1373	193819.4356
01-May-18	93.29	79.12	113.96	1962.84	1961.98	1372.7	1373	234448.2624

Table 7. Solar heat gains

Table 8. Calculation of heating energy for the faculty building.

		Heat Loss			Heat Gains	5	Gain/Loss	Gain	
Dates	Specific Heat Loss	Temperature Difference	Total	Interior Hea Gains	Solar Heat Gains	Total	Ratio	Usage Factor	
	H (W/K)	Ti- Td (K,C)	H(Ti-Td)(W)	Фі (W)	Фд (W)	$T=\Phi i+\Phi g\left(W\right)$	у	η_{month}	Heating Energy (MJ)
01-Jun-17		2.40	1101192.42		245769.57	270245.82	0.25	0.98	2165718.846
01-Jul-17		-1.00	-458830.17		239177.86	263654.11	-0.57	-4.70	2021900.213
01-Aug-17		-1.00	-458830.17		222115.58	246591.83	-0.54	-5.43	2280201.458
01-Sep-17		0.80	367064.14		183345.82	207822.07	0,57	0.83	504854.957
01-Oct-17		6.10	2798864.06		144411.67	168887.92	0.06	1.00	6816898.172
01-Nov-17	150020 17	12.40	5689494.15	21176.25	105193.43	129669.68	0,02	1.00	14411065.022
01-Dec-17	458830,17	20.50	9406018.56	24476.25	95324.18	119800.43	0.01	1.00	24069877.392
01-Jan-18		15.30	7020101.66		109113.21	133589.46	0.02	1.00	17849839.601
01-Feb-18		14.00	6423622.43		140250.30	164726.55	0.03	1.00	16223058.125
01-Mar-18		10.70	4909482.86		180492.83	204969.08	0.04	1.00	12194099.720
01-Apr-18		4.00	1835320.69		193819.44	218295.69	0.12	1.00	4191455.107
01-May-18		1.10	504713.19		234448.26	258924.51	0.51	0.86	732638.933
	•	•		•				Total	103461607.550

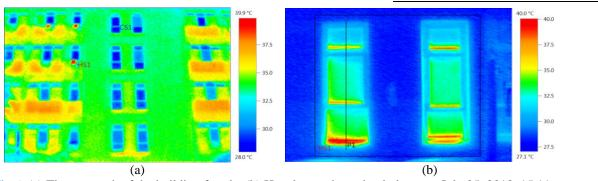


Fig.6. (a) Thermograph of the building facade, (b) Heat losses through windows on July 05. 2018. 15:11 pm.

The amount of annual heating energy of the building is 103,461,607.550 MJ. as seen in Table 8. According to the meteorological characteristics of Istanbul. there is no heating needed for the faculty building from June to October. The heating system also operates to meet the need for hot water due to the infrastructure problem of the building. Therefore. 13,789,573 MJ of excess heating energy is used. One of the biggest reasons for this is the central heating system inside the campus. There is no external insulation in the building. The annual heating energy of

the faculty building is 25.6 TOE. If insulation is needed, the required value is 20.7 TOE. An average energy saving is 4.9 TOE per year with the insulation of the building. The investment cost of the insulation is \$ 61,361,804. The amount of savings made with insulation is \$ 9,037.56 per year. The heat losses resulting from some insulation problems are shown in Figure 6. The most significant heat losses in the building are through infiltration and ventilation not through transmission.

4. LIGHTING ENERGY AUDIT FOR THE FACULTY BUILDING

Energy saving in lighting is achieved by ensuring the required lighting intensity without sacrificing visual conventions. For this high-efficiency light sources should be used instead of low-efficiency light sources [28, 29]. Despite the rapidly developing LED Technology. fluorescent lamps are the most used and indispensable light sources in commercial and public buildings. Whether it is a fluorescent lamp or an LED lamp. almost all the lighting elements produce harmonics [30]. Furthermore, presents a novel fully controlled LED lighting system supported PV-Battery powered scheme [31].

Harmonics; voltage, current, or power are periodic distortions in the sine wave. The waveform can be interpreted as a combination of various sinusoidal waves of different frequencies and magnitudes. The contribution of each of these components to the full signal is measured. The values can be given as a percentage of the base value. as a percentage of the sum of all harmonics. or as an RMS value. The total harmonic distortion is expressed as the ratio of the current harmonics in the signal to the RMS value of the fundamental signal or as a percentage of the fundamental frequency signal value (f %) [32].

The fluorescent lamps used in the lighting of public buildings include a very high rate of 85% of the general lighting in Türkiye. These lamps are devices that work with the discharging principle. Conventional ballasts consist of a transformer with an iron core and a capacitor. The efficiency is low with heat losses for the fundamental frequency working [33]. Electronic ballasts include a switch-mode power supply system. Thus, a small core is sufficient for the arc current, and at the same time, it prevents flicker at 100-120 Hz. The load must be distributed equally to the phases to eliminate the harmonics generated by the fluorescent lamps [34]. Electronic ballasts without filters and compact fluorescent lamps generate high harmonic currents (typically around 150-170%). This is particularly the case for additional harmonic loads to the low-voltage networks. Therefore, it is critical to conduct accurate harmonic measurement modeling, and analysis so that adequate measures can be taken and predictions can be made according to the energy audit results.

As a result of the measurements made harmonics do not exceed voltage harmonic limits specified in IEC 61000-2-2 standard in Figure 7. However, it can be seen that in some offices and classrooms there are not enough light levels. This situation has negative consequences regarding light comfort as seen in Table 9.

The share of the lighting for the faculty building is around 25% of total electricity consumption. The interior lighting of the faculty was mostly fluorescent lighting. If LED bulbs are used instead of fluorescent lamps, the initial investment cost is about \$12,511. The payback period is one year and 11 months. The annual savings amount is \$6,198. The yearly operations and maintenance (O&M) fee are \$4,504.

5. CONCLUSION

Today, university education has to be continuous and innovative. For this reason, university buildings are dynamic structures that operate independently from the concept of time. In these buildings. energy should be used efficiently as well as energy must be continuous and of high quality. When the fuel consumption distribution of this university building with an average construction area of 15.000 m² is examined. it is seen that the most significant part of usage is for heating purposes. Energy efficiency studies can save up to 20% on fuel consumption. Improvement of the circulation pumps, building automation systems, lighting system modernization, and external heat insulation are essential as energy-saving opportunities. According to the energy audit, the annual heating energy requirement of the faculty building is 297,728 kWh. If insulation is needed. the required value is 240,741 kWh. With the insulation of the building, an average of 56,987 kWh energy savings per year can be made. The current lighting in the buildings used old technology such as fluorescent or discharge lighting. The lighting systems of the faculty building are the places where the electricity consumption is the greatest, according to the result of the energy audit. Air conditioning systems and office equipment follow lighting systems. The initial investment cost of LED luminaires is about \$12,511. The payback period is one year and 11 months. The annual savings amount is \$6,198. The annual O&M cost is \$4,504. With the use of LED luminaires, both less energy consumption and less harmonic distortion will occur.

It is seen that there are many heat energy losses. especially in old buildings where there is no or lack of thermal insulation. This study will be a reference for people/institutions and researchers who will conduct energy audits for faculty buildings.

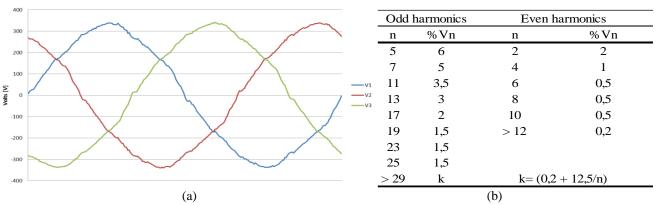


Fig.7. (a) Lighting harmonic voltage profiles of the building (b) Standard IEC 61000-2-2 voltage harmonic limits.

Appendix

Table 9. The energy audit report of lighting systems for some offices in the faculty building.

NumberNumber of largeNumber of large <t< th=""><th></th><th>1 abic 9. 11</th><th>c energy audit</th><th>report of fight</th><th>ing systems for</th><th>some onnees</th><th>in the faculty</th><th>oununig.</th><th></th></t<>		1 abic 9. 11	c energy audit	report of fight	ing systems for	some onnees	in the faculty	oununig.	
90701.6.05.0.01.0.01.0.01.0.0.01.0.0.09.0.0.09.0.0.00.0.0.000301.6.00.0.01.0.01.0.01.0.01.0.00.0.0	Office Number		Power of Lamp (W)			Electrical Energy	Light Levels (Lux)		Result
90701.6.05.0.01.0.01.0.01.0.0.01.0.0.09.0.0.09.0.0.00.0.0.000301.6.00.0.01.0.01.0.01.0.01.0.00.0.0	D501	6.00	36.00	1.00	10.00	1800	120.00	200.00	Good
bbsimageimageimageimageimageimageimagebbs0.00									
modelno.no.no.no.no.no.no.no.no.no.050Al.0010.00 <t< td=""><td></td><td></td><td></td><td></td><td></td><td></td><td></td><td></td><td></td></t<>									
mbodyMathematical Mathemati									
box1000100010001000100010009000900090009000507112.016.0010.0									
mbory11.0015.00 <th< td=""><td></td><td></td><td></td><td></td><td></td><td></td><td></td><td></td><td></td></th<>									
IncodeIndoNameNumber of the second									
bodyBioBioBioBioBioBioBioBioBioBioDisi20036.000.000.000.0072016.0070016.0040.0040.00Disi10.0036.000.000.000.000.0016.0070010.0060.0050.00									
DisitZ.00S.00G.00T.00Z.00S.00DeterDisit12.00S.003.0010.0023.0023.006.000.00Disit12.00S.000.0010.0023.0025.0075.006.00Disit12.00S.000.0010.0040.0030.0045.006.00Disit12.00S.000.0010.0045.0075.0045.006.00DisitNumber of MaxNumber of MaxDisitConsumedMark6.006.006.00Firat4.00S.001.001.001.001.001.003.006.006.00Firat4.00S.001.00									
ending11.0015.00 <t< td=""><td></td><td></td><td></td><td></td><td></td><td></td><td></td><td></td><td></td></t<>									
DesiteJoan <th< td=""><td></td><td></td><td></td><td></td><td></td><td></td><td></td><td></td><td></td></th<>									
001711.0030.00									
0618110.00 <th< td=""><td></td><td></td><td></td><td></td><td></td><td></td><td></td><td></td><td></td></th<>									
OntoNumber of Part of the processes processes (second second s									
Office Number of Puber of Large Norme of Galaxy Section 2000 Number of Galaxy Section 2000 Number of Galaxy Section 2000 Result Result Entrance 4.00 56.00 1.00 12.00 12.00 12.00 10.00 60.00 70.00									
Office NumberPower of Lange (M Inconcent Main Inconcent	D519	12.00	36.00	0.00	10.00	4320	300.00	450.00	Good
Lindi44.0036.0012.0012.0012.0012.0012.00300.0060.001248.0036.000.009.00184.1820.00300.00Geord1248.0084.000.009.00114.1820.00130.00Geord1448.0084.001.001.0012.00130.00130.00Geord1548.0044.005.0013.00271230.00300.000.000784.0040.005.0013.00270230.00300.000.000601Number of Interne ProtectoreneeNumber of Internee InterneeDiverse ProtectoreneeRecommendie InterneeRecommendie InterneeRecommendie Internee0.000A 10115.0036.001.008.004.0030.000.000GeordA 10115.0036.001.008.004.0030.000.000GeordA 10115.0036.001.008.004.0030.0030.00GeordA 10115.0036.001.008.004.0030.0030.00GeordA 10115.0036.001.008.004.0030.00GeordA 10115.0036.001.008.001.0030.00GeordA 10115.0036.001.008.001.0030.00GeordA 10115.0036.001.008.001.0030.00 </td <td>Office Number</td> <td></td> <td>Power of Lamp (W)</td> <td></td> <td></td> <td>Electrical Energy</td> <td>Light Levels (Lux)</td> <td></td> <td>Result</td>	Office Number		Power of Lamp (W)			Electrical Energy	Light Levels (Lux)		Result
1.144.0037.003.008.0013330380.00380.0060001744.00380.002.0010.0017%0300.00310.0060011644.0040.002.0010.0017%02.00.0110.0060011644.0040.002.0011.0027920270.00370.0060011644.0040.002.0011.0027920270.00370.0060011744.0044.002.0010.0050.0010.0010.0060011744.0056.0010.0010.0010.0010.0010.00600118.012.0056.0010.0010.0010.0010.00600119.112.0056.0010.0010.0010.0010.00600119.1119.0056.0010.0080.00432030.0030.00600119.1019.0056.002.0080.0017.8630.0033.00600119.1019.0056.002.0080.0017.8630.0033.00600119.1040.0056.002.0080.0017.8630.0033.00600119.1119.0056.0010.0080.0017.8630.0033.00600119.1119.0056.0010.0080.0017.86100.0033.00600119.1119.0056.0010.0080.00	Entrance	4.00	36.00	1.00	12.00	1296	300.00	520.00	Good
12.1144.0038.000.009.00144.1677.0038.006.006.001644.0040.003.0011.0013900220.0033.006.001644.0040.003.0011.0013900220.0033.006.001644.0040.006.0013.00277.9230.0080.0080.001784.0040.006.0013.00277.9230.0080.0080.001610.0010.0013.00277.9230.0080.0080.001784.0036.0010.0013.0050.0030.0080.0018.1194.0036.0010.0013.0050.0030.0050.0050.0019.1016.0036.0010.0080.0044.0020.00120.0060.0019.1016.0036.0010.0080.0044.0020.00120.0060.0019.1016.0036.0010.0080.00127.8030.0030.0060.0019.1018.0036.0010.0080.00178.030.0030.0080.0019.1018.0036.0010.0080.00178.031.0030.0080.0019.1018.0036.0010.0080.00178.031.0020.0030.0060.0019.1018.0036.0010.0080.00178.031.0030.0080.0030.0030.0080.0	E Hall	42.00	36.00	12.00	12.00	12960	200.00	400.00	Good
18.1 18.00 38.00 2.00 10.00 179400 80.00 130.00 6600 64 46.00 42.00 5.00 12.00 23150 320.00 330.00 Geod 65 46.00 42.00 5.00 12.00 23150 320.00 300.00 Geod 67 46.00 42.00 5.00 12.00 12.00 27.00 28.00 Geod 0ffice Number of Process Number of Process Deliver for Number o	E1	48.00	37.00	3.00	8.00	13320	280.00	300.00	Good
14444.0044.003.0011.00139800790.00813.006 Gend1544.0042.006.0013.0022932330.00800.00Gend1644.0042.006.0013.0022932370.00800.00Gend0ffee Number1000800.0013.0022932370.00800.00Gend0ffee NumberNumber of BackNumber of BackDiffee NumberNumber of BackNumber of BackNumber of Back110024.0936.0010.0010.0040.0010.0010.0010.0010.00GendA 10116.0036.0010.0086.0040.00330.00330.00GendGendA 10216.0036.0010.0086.0040.00330.00330.00GendA 10316.0036.002.0086.0011.00380.00380.00GendA 10416.0036.0010.0086.0011.78300.00380.00GendA 10548.0036.0010.0086.0011.80220.00380.00GendA 10640.0036.0010.0086.0013.0012.00380.0013.00GendA 10740.0036.0010.0086.0013.0012.0013.0013.00GendA 10880.0036.0010.0086.0013.0013.0013.00GendA 11010.0036.0010.00 </td <td>E2</td> <td>48.00</td> <td>38.00</td> <td>0.00</td> <td>9.00</td> <td>16416</td> <td>270.00</td> <td>310.00</td> <td>Good</td>	E2	48.00	38.00	0.00	9.00	16416	270.00	310.00	Good
IndNameNa	E3	48.00	39.00	2.00	10.00	17940	300.00	310.00	Good
15 44.00 41.00 5.00 12.00 27.00 31.00 31.00 66ed 16 44.00 43.00 2.00 14.00 2792 27.00 25.00 66ed 071ee Number Purcer Lamp (N Number fitces Differe <	E4	48.00							
16 48.00 42.00 6.00 13.00 22922 22.00 38.00 Godd 77 48.00 43.00 2.00 14.00 27092 27.00 28.00 6.60 Manber of Fucer Scamp Power Clam (0) Manber of forces Lange Daily Working Time (Hwarr) Daily Working Time (Hwarr) Daily Working Time (Hwarr) Daily Working Time (Hwarr) 36.00 13.00 6.60 36.00 6.60 A114al 24.00 36.00 10.00 8.00 4.00 30.00 6.60 A105 16.00 36.00 2.00 8.00 4202 30.00 30.00 6.60 A106 36.00 36.00 2.00 8.00 1728 30.00 30.00 6.60 A107 4.00 36.00 10.00 8.00 1728 30.00 30.00 6.60 A108 8.00 36.00 10.00 8.00 1726 10.00 8.60 30.00 6.60 A110 36.00 36.00									
F748.0043.002.0014.002702270.00285.00GoodOffice Number Fluerescent and A 101Pewer flame LampsNumber of Rates LampsDaily Working Tum (Hours)Consumed Extra LampsZero LampsDaily Working Tum Lettic LampsConsumed Lettic LampsResultA110116.0036.0010.00500110.0030.00600600A10216.0036.0010.0080.00432020.0030.00600A10316.0036.0010.0080.00432020.0030.00600A10616.0036.0010.0080.00122830.0030.00600A10686.0036.0010.0080.00122830.0030.0080A10740.0036.0010.0080.001128130.0030.0080A10880.0036.0020.0080.00122831.0030.0080A11110.0036.0010.0080.00128.00120.0030.0080A11110.0036.0010.0080.00128.00120.00120.0080.00A11110.0036.0010.0080.00128.00120.0030.0080.00A11110.0036.0010.0080.00128.00120.0030.0080.00A11110.0036.0010.0080.00128.00120.0030.0080.00									
Office Number Fluorescent Lamp Power of Lamp (W) Lamps Number of Droken Lamps Camps (Hous) Camps ber drok (W) ber drok (W) Light Levels (W) Light Levels									
A 101 16.00 36.00 1.00 8.00 4320 390.00 330.00 Good A 103 16.00 36.00 1.00 8.00 4300 390.00 Good A 104 16.00 36.00 2.00 8.00 4088 400.00 390.00 Good A 105 16.00 36.00 2.00 8.00 230.00 330.00 Good A 105 16.00 36.00 2.00 8.00 230.00 330.00 Good A 107 4.00 36.00 1.00 8.00 1440 271.00 380.00 Bad A 108 8.00 36.00 2.00 8.00 1728 312.00 330.00 Bad A 111 10.00 36.00 1.00 8.00 2324 150.00 220.00 Bad A 111 10.00 36.00 1.00 8.00 346.0 240.00 Bad A 111 10.00 36.00 1.00 8.00		Number of		Number of Broken	Daily Working Time	Consumed Electrical Energy		Recommended	
A 102 16.00 56.00 1.00 8.00 4320 220.00 532.00 Good A 103 16.00 36.00 0.00 8.00 4608 400.00 500.00 Good A 105 15.00 35.00 8.00 4032 310.00 330.00 Good A 105 8.00 35.00 1.00 8.00 1.728 300.00 330.00 Good A 107 4.00 36.00 1.00 8.00 1440 271.00 231.00 Bad A 109 8.00 36.00 1.00 8.00 1728 110.00 300.00 Good A 111 10.00 36.00 1.00 8.00 1278 110.00 250.00 Bd A 111 10.00 36.00 1.00 8.00 420.00 8.00 220.00 220.00 230.00 400.00 6.00 A 111 10.00 36.00 1.00 8.00 432.00 200.00 220.00 6	A1 Hall	24.00	36.00	10.00	10.00	5040	110.00	120.00	Good
A 193 16.00 36.00 0.00 8.00 4608 400.00 500.00 Geod A 195 16.00 36.00 8.00 8.00 2204 290.00 330.00 Geod A 105 16.00 36.00 2.00 8.00 1728 300.00 330.00 Geod A 107 4.00 36.00 1.00 8.00 1844 220.00 330.00 Bedd A 118 8.00 36.00 1.00 8.00 11728 312.00 330.00 Geod A 110 16.00 36.00 1.00 8.00 1728 100.00 250.00 Bad A 111 10.00 36.00 1.00 8.00 2304 150.00 250.00 Bad A 112 24.00 36.00 1.00 8.00 3450 160.00 460.00 660d A 201 16.00 36.00 1.00 8.00 3450 200.00 230.00 660d A 203	A 101	16.00	36.00	1.00	8.00	4320	300.00	330.00	Good
A 104 16.00 36.00 2.00 8.00 4.022 310.00 340.00 Geod A 105 16.00 36.00 8.00 8.00 1728 200.00 330.00 Geod A 107 4.00 36.00 1.00 8.00 1728 200.00 330.00 Geod A 109 8.00 36.00 1.00 8.00 11440 271.00 291.00 Bad A 109 8.00 36.00 1.00 8.00 1728 112.00 30.00 Geod A 111 10.00 36.00 1.00 8.00 1728 1150.00 250.00 Bad A 111 10.00 36.00 1.00 8.00 2334 150.00 240.00 Bad A 121 32.00 36.00 1.200 16.00 430.00 200.00 240.00 Bad A 201 16.00 36.00 2.00 8.00 3456 170.00 350.00 Geod A 202 <td>A 102</td> <td>16.00</td> <td>36.00</td> <td>1.00</td> <td>8.00</td> <td>4320</td> <td>290.00</td> <td>320.00</td> <td>Good</td>	A 102	16.00	36.00	1.00	8.00	4320	290.00	320.00	Good
A 104 16.00 36.00 2.00 8.00 4.022 310.00 340.00 Geod A 105 16.00 36.00 8.00 8.00 1728 200.00 330.00 Geod A 107 4.00 36.00 1.00 8.00 1728 200.00 330.00 Geod A 109 8.00 36.00 1.00 8.00 11440 271.00 291.00 Bad A 109 8.00 36.00 1.00 8.00 1728 112.00 30.00 Geod A 111 10.00 36.00 1.00 8.00 1728 1150.00 250.00 Bad A 111 10.00 36.00 1.00 8.00 2334 150.00 240.00 Bad A 121 32.00 36.00 1.200 16.00 430.00 200.00 240.00 Bad A 201 16.00 36.00 2.00 8.00 3456 170.00 350.00 Geod A 202 <td>A 103</td> <td>16.00</td> <td>36.00</td> <td>0.00</td> <td>8.00</td> <td>4608</td> <td>400.00</td> <td>500.00</td> <td>Good</td>	A 103	16.00	36.00	0.00	8.00	4608	400.00	500.00	Good
A10516.0036.008.008.001734290.00330.00GeodA1068.001.008.00178300.00330.00BadA1074.0036.001.008.0014.00271.00330.00BadA1988.0036.003.008.001178102.00330.00BadA1998.0036.001.008.001778100.00230.00BadA11110.0036.001.008.001788150.00250.00BadA11232.0036.001.008.006.36150.00250.00BadA11232.0036.001.008.006.36150.0020.0030.006.06A21132.0036.001.008.00402.00200.0020.0030.006.06A21216.0036.002.008.00402.0030.0030.006.06A21316.0036.005.008.003186270.0030.006.06A21416.0036.005.008.003186271.00310.006.06A21536.0036.005.008.001.184271.00210.006.06A21636.0036.001.008.001.184210.0030.006.06A21636.0036.001.008.001.184210.0030.006.06A21636.0036.001.00						4032			
A 106 8.00 1500 2.00 8.00 1728 300.00 330.00 Geody A 107 4.00 35.00 1.00 8.00 1840 271.00 291.00 Bad A 109 8.00 35.00 2.00 8.00 1728 312.00 330.00 Geody A 110 15.00 35.00 2.00 8.00 1728 110.00 20.00 Bad A 111 10.00 35.00 2.00 8.00 1224 15.00 24.00 Bad A 111 32.00 35.00 12.00 10.00 432.00 24.00 Bad A 2141 24.00 35.00 12.00 15.00 35.00 20.00 E30.00 400.0 Bad A 2141 24.00 35.00 4.00 8.00 3456 17.00 33.00 Bad A 203 15.00 35.00 5.00 8.00 3168 280.00 Geody A 205 15.00									
A 107 4.00 36.00 1.00 8.00 864 200.00 330.00 Bad A 108 8.00 36.00 2.00 8.00 1728 312.00 330.00 Good A 110 16.00 36.00 10.00 8.00 1728 312.00 330.00 Good A 111 10.00 36.00 10.00 8.00 6334 150.00 220.00 Bad A 111 12.00 36.00 12.00 8.00 6334 150.00 240.00 Bad A 111 24.00 36.00 12.00 8.00 4320.00 20.00 240.00 Good A 201 16.00 36.00 4.00 8.00 3456 170.00 330.00 Good A 203 16.00 36.00 5.00 8.00 13168 271.00 291.00 Good A 203 16.00 36.00 3.00 8.00 1326 291.00 Good Good A 203 <td></td> <td></td> <td></td> <td></td> <td></td> <td></td> <td></td> <td></td> <td></td>									
A 108 8.00 36.00 2.00 8.00 1440 271.00 291.00 Bad A 109 16.00 36.00 10.00 8.00 1728 130.00 330.00 Good A 110 16.00 36.00 10.00 8.00 1728 150.00 220.00 Bad A 112 32.00 36.00 10.00 8.00 6336 160.00 220.00 Bad A 2141 24.00 36.00 12.00 8.00 440.02 300.00 420.00 Good A 233 16.00 36.00 4.00 8.00 3456 130.00 40.00 Good A 233 16.00 36.00 5.00 8.00 3168 220.00 30.00 Good A 241 16.00 36.00 5.00 8.00 11440 261.00 291.00 Good A 255 8.00 36.00 2.00 8.00 133.00 Good 330.00 Good A 261<									
A 109 8.00 36.00 2.00 8.00 1728 312.00 330.00 Geod A 111 10.00 36.00 10.00 8.00 1278 100.00 220.00 Bad A 111 10.00 36.00 10.00 8.00 230.6 150.00 220.00 Bad A 214 24.00 36.00 12.00 10.00 4320.00 200.00 230.00 Good A 201 16.00 36.00 2.00 8.00 4052 300.00 40.00 Good A 202 16.00 36.00 4.00 8.00 3456 170.00 330.00 Good A 203 16.00 36.00 5.00 8.00 3168 271.00 291.00 Good A 205 16.00 36.00 2.00 8.00 1374.00 250.00 330.00 Good A 205 16.00 36.00 2.00 8.00 132.00 330.00 Good A 200 <td< td=""><td></td><td></td><td></td><td></td><td></td><td></td><td></td><td></td><td></td></td<>									
A 110 16.00 36.00 10.00 8.00 1728 10.00 200.00 Bad A 111 13.00 36.00 10.00 8.00 6336 150.00 240.00 Bad A 112 32.00 36.00 10.00 8.00 6336 150.00 240.00 Bad A 201 16.00 36.00 2.00 8.00 4032 300.00 200.00 66od A 203 16.00 36.00 4.00 8.00 3456 170.00 330.00 6ood A 203 16.00 36.00 5.00 8.00 3168 280.00 360.00 Good A 204 16.00 36.00 5.00 8.00 3168 271.00 291.00 Good A 206 8.00 36.00 3.00 8.00 1728 300.00 330.00 Good A 206 36.00 2.00 8.00 1728 300.00 330.00 Good A 200 36.00 <td></td> <td></td> <td></td> <td></td> <td></td> <td></td> <td></td> <td></td> <td></td>									
A 111 10.00 36.00 12.00 8.00 6336 150.00 250.00 Bad A 121 32.00 36.00 12.00 10.00 4320.00 230.00 240.00 6cod A 201 16.00 36.00 2.00 8.00 4032 300.00 400.00 6cod A 202 16.00 36.00 4.00 8.00 3456 170.00 330.00 Bad A 203 16.00 36.00 4.00 8.00 3456 170.00 360.00 Good A 204 16.00 36.00 5.00 8.00 3168 271.00 291.00 Good A 205 16.00 36.00 2.00 8.00 1728 300.00 330.00 Good A 208 8.00 36.00 2.00 8.00 474.00 330.00 Good A 210 32.00 36.00 2.00 8.00 4932.00 330.00 Good A 211 16.00 3									
A11232.0036.0010.008.00636160.00240.0080A211116.0036.002.008.00432.00200.00400.006.00A20116.0036.004.008.00345.0170.00330.00480.00A20316.0036.004.008.00345.636.0042.006.00A20416.0036.005.008.00316.8280.0036.006.00A20516.0036.005.008.00316.8271.00291.006.00A2058.0036.003.008.00112830.0033.006.00A2068.0036.003.008.00112830.0033.006.00A20715.0036.003.008.00172830.0033.006.00A21116.0036.002.008.00748.00320.0038.006.00A21116.0036.0010.008.00402.0020.0033.006.00A31116.0036.000.008.00150.0020.0030.008.00A30316.0036.000.008.00152.0023.0026.008.00A3044.0036.000.008.00152.0023.0026.008.00A3032.0036.000.008.00152.0023.0026.008.01A3044.0036.000.008									
A2 Hall 24.00 36.00 12.00 10.00 420.00 220.00 230.00 Good A 201 16.00 36.00 2.00 8.00 4032 300.00 400.00 Good A 202 16.00 36.00 4.00 8.00 3456 170.00 330.00 Bad A 204 16.00 36.00 5.00 8.00 3168 280.00 420.00 Good A 205 16.00 36.00 5.00 8.00 3168 271.00 291.00 Good A 206 8.00 36.00 2.00 8.00 1348 271.00 291.00 Good A 206 8.00 36.00 2.00 8.00 1728 300.00 330.00 Good A 210 32.00 36.00 2.00 8.00 3744.00 380.00 Good A 211 16.00 36.00 2.00 8.00 4032.00 30.00 Good A 211 16.00 3									
A 201 16.00 36.00 2.00 8.00 4932 300.00 490.00 Good A 203 16.00 36.00 4.00 8.00 3456 360.00 420.00 Good A 203 16.00 36.00 5.00 8.00 3168 280.00 360.00 Good A 204 16.00 36.00 5.00 8.00 3168 271.00 291.00 Good A 205 16.00 36.00 3.00 8.00 3168 271.00 291.00 Good A 206 8.00 36.00 3.00 8.00 1440 261.00 291.00 Good A 208 8.00 36.00 3.00 8.00 3744.00 250.00 330.00 Good A 211 16.00 36.00 2.00 8.00 492.00 330.00 Good A 311 16.00 36.00 0.00 8.00 4968.00 210.00 340.00 Bad A 302 10.									
A 202 16.00 36.00 4.00 8.00 3456 170.00 330.00 Bad A 203 16.00 36.00 4.00 8.00 3456 360.00 420.00 Good A 204 16.00 36.00 5.00 8.00 3168 280.00 360.00 Good A 205 16.00 36.00 5.00 8.00 1144 261.00 291.00 Good A 206 8.00 36.00 2.00 8.00 1128 300.00 330.00 Good A 208 8.00 36.00 6.00 8.00 7488.00 230.00 330.00 Good A 210 32.00 36.00 4.00 8.00 4032.00 330.00 Good A 211 16.00 36.00 1.00 10.00 4680.00 120.00 330.00 Good A 311 24.00 36.00 0.00 8.00 3456.00 120.00 130.00 Bad A 302 <td< td=""><td></td><td></td><td></td><td></td><td></td><td></td><td></td><td></td><td></td></td<>									
A 203 16.00 36.00 4.00 8.00 3456 360.00 420.00 Geod A 204 16.00 36.00 5.00 8.00 3168 280.00 360.00 Good A 205 16.00 36.00 5.00 8.00 3168 271.00 291.00 Good A 206 8.00 36.00 2.00 8.00 1440 261.00 291.00 Good A 208 8.00 36.00 2.00 8.00 1728 300.00 330.00 Good A 209 16.00 36.00 2.00 8.00 7488.00 300.00 330.00 Good A 211 16.00 36.00 4.00 8.00 4082.00 120.00 380.00 Good A 311 16.00 36.00 4.00 8.00 4608.00 120.00 380.00 Good A 301 16.00 36.00 0.00 8.00 3456.00 210.00 240.00 Bad <t< td=""><td></td><td></td><td></td><td></td><td></td><td></td><td></td><td></td><td></td></t<>									
A 204 16.00 36.00 5.00 8.00 3168 280.00 360.00 Good A 205 16.00 36.00 5.00 8.00 3168 271.00 291.00 Good A 206 8.00 36.00 3.00 8.00 1140 261.00 291.00 Good A 208 8.00 36.00 3.00 8.00 1728 300.00 330.00 Good A 209 16.00 36.00 6.00 8.00 7484.00 300.00 330.00 Good A 210 32.00 36.00 4.00 8.00 402.00 320.00 380.00 Good A 211 16.00 36.00 1.00 8.00 402.00 320.00 Good A 301 16.00 36.00 0.00 8.00 4608.00 200.00 300.00 Bad A 302 12.00 36.00 0.00 8.00 1152.00 210.00 240.00 Bad A 303 <td< td=""><td></td><td></td><td></td><td></td><td></td><td></td><td></td><td></td><td></td></td<>									
A 205 16.00 36.00 5.00 8.00 3188 271.00 291.00 Good A 206 8.00 36.00 3.00 8.00 1440 261.00 291.00 Good A 208 8.00 36.00 2.00 8.00 1728 300.00 330.00 Good A 209 16.00 36.00 6.00 8.00 3744.00 250.00 330.00 Good A 210 32.00 36.00 6.00 8.00 7488.00 300.00 380.00 Good A 211 16.00 36.00 4.00 8.00 4032.00 330.00 Good A 311 16.00 36.00 1.00 10.00 4680.00 120.00 300.00 Bad A 301 16.00 36.00 0.00 8.00 3456.00 210.00 260.00 Bad A 303 2.00 36.00 0.00 8.00 1152.00 210.00 260.00 Bad A 305									
A 2068.0036.003.008.001440261.00291.00GoodA 2088.0036.0036.002.008.00172830.00330.00GoodA 20916.0036.003.008.003744.00250.00330.00GoodA 21032.0036.006.008.004788.00300.00330.00GoodA 21116.0036.002.008.004032.00320.00330.00GoodA 21232.0036.004.008.004060.00120.00330.00GoodA 314124.0036.0011.0010.004660.00120.00130.00BadA 30116.0036.000.008.003456.00200.00360.00BadA 30212.0036.000.008.003456.00200.00240.00BadA 3032.0036.000.008.001152.00230.00240.00BadA 3034.0036.000.008.001152.00231.00240.00BadA 3054.0036.000.008.001152.00231.00240.00BadA 3054.0036.000.008.001152.00231.00240.00BadA 3054.0036.000.008.001152.00231.00261.00BadA 3054.0036.000.008.001152.00231.00261.00Bad<									
A 208 8.00 36.00 2.00 8.00 1728 300.00 330.00 Gaod A 209 16.00 36.00 3.00 8.00 3744.00 250.00 330.00 Good A 210 32.00 36.00 6.00 8.00 7488.00 300.00 330.00 Good A 211 16.00 36.00 2.00 8.00 4032.00 320.00 380.00 Good A 212 32.00 36.00 4.00 8.00 8064.00 120.00 130.00 Good A 311 16.00 36.00 11.00 10.00 4680.00 120.00 300.00 Bad A 302 12.00 36.00 0.00 8.00 3456.00 210.00 240.00 Bad A 303 2.00 36.00 0.00 8.00 1152.00 210.00 240.00 Bad A 304 4.00 36.00 0.00 8.00 1152.00 210.00 240.00 Bad									
A 209 16.00 36.00 3.00 8.00 3744.00 250.00 330.00 Good A 210 32.00 36.00 6.00 8.00 7488.00 300.00 330.00 Good A 211 16.00 36.00 2.00 8.00 4032.00 320.00 330.00 Good A 212 32.00 36.00 4.00 8.00 8064.00 290.00 330.00 Good A 311 16.00 36.00 0.00 8.00 4680.00 120.00 300.00 Bad A 302 12.00 36.00 0.00 8.00 3456.00 210.00 240.00 Bad A 303 2.00 36.00 0.00 8.00 1152.00 240.00 270.00 Bad A 304 4.00 36.00 0.00 8.00 1152.00 221.00 251.00 Bad A 305 4.00 36.00 0.00 8.00 1152.00 231.00 261.00 Bad									
A 210 32.00 36.00 6.00 8.00 7488.00 300.00 330.00 Good A 211 16.00 36.00 2.00 8.00 4032.00 320.00 380.00 Good A 212 32.00 36.00 4.00 8.00 8064.00 290.00 380.00 Good A 311 24.00 36.00 11.00 10.00 4680.00 120.00 130.00 Good A 301 16.00 36.00 0.00 8.00 4608.00 200.00 240.00 Bad A 303 2.00 36.00 0.00 8.00 1152.00 210.00 260.00 Bad A 304 4.00 36.00 0.00 8.00 1152.00 210.00 261.00 Bad A 306 4.00 36.00 0.00 8.00 1152.00 21.00 251.00 Bad A 306 4.00 36.00 0.00 8.00 1152.00 231.00 261.00 Bad									
A 211 16.00 36.00 2.00 8.00 4032.00 320.00 380.00 Good A 212 32.00 36.00 4.00 8.00 8064.00 290.00 330.00 Good A 3Hall 24.00 36.00 10.00 4608.00 120.00 30.00 Good A 301 16.00 36.00 0.00 8.00 4608.00 200.00 300.00 Bad A 302 12.00 36.00 0.00 8.00 3456.00 210.00 240.00 Bad A 303 2.00 36.00 0.00 8.00 1152.00 240.00 270.00 Bad A 304 4.00 36.00 0.00 8.00 1152.00 210.00 240.00 Bad A 305 4.00 36.00 0.00 8.00 1152.00 210.00 261.00 Bad A 307 4.00 36.00 0.00 8.00 1152.00 231.00 261.00 Bad A 310									
A 212 32.00 36.00 4.00 8.00 8064.00 290.00 330.00 Good A 3 Hall 24.00 36.00 11.00 10.00 4680.00 120.00 130.00 Good A 301 16.00 36.00 0.00 8.00 4680.00 200.00 300.00 Bad A 302 12.00 36.00 0.00 8.00 3456.00 210.00 240.00 Bad A 303 2.00 36.00 0.00 8.00 157.60 230.00 260.00 Bad A 304 4.00 36.00 0.00 8.00 1152.00 240.00 Bad A 305 4.00 36.00 0.00 8.00 1152.00 240.00 Bad A 306 4.00 36.00 0.00 8.00 1152.00 221.00 262.00 Bad A 307 4.00 36.00 0.00 8.00 1152.00 231.00 261.00 Bad A 310 4.00									Good
A3 Hall 24.00 36.00 11.00 10.00 4680.00 120.00 130.00 Good A 301 16.00 36.00 0.00 8.00 4608.00 200.00 300.00 Bad A 302 12.00 36.00 0.00 8.00 3456.00 210.00 240.00 Bad A 303 2.00 36.00 0.00 8.00 576.00 230.00 260.00 Bad A 304 4.00 36.00 0.00 8.00 1152.00 240.00 270.00 Bad A 305 4.00 36.00 0.00 8.00 1152.00 221.00 251.00 Bad A 306 4.00 36.00 0.00 8.00 1152.00 232.00 262.00 Bad A 307 4.00 36.00 0.00 8.00 1152.00 231.00 264.00 Bad A 308 4.00 36.00 0.00 8.00 1152.00 231.00 264.00 Bad									
A 30116.0036.000.008.004608.00200.00300.00BadA 30212.0036.000.008.003456.00210.00240.00BadA 3032.0036.000.008.00576.00230.00270.00BadA 3044.0036.000.008.001152.00240.00270.00BadA 3054.0036.000.008.001152.00240.00270.00BadA 3064.0036.000.008.001152.00221.00240.00BadA 3064.0036.000.008.001152.00231.00261.00BadA 3074.0036.000.008.001152.00231.00261.00BadA 3084.0036.000.008.001152.00234.00264.00BadA 3094.0036.000.008.001152.00209.00239.00BadA 3114.0036.000.008.001152.00209.00239.00BadA 3124.0036.000.008.001152.00207.00234.00BadA 3134.0036.000.008.001152.00204.00234.00BadA 3144.0036.000.008.001152.00204.00234.00BadA 3154.0036.000.008.001152.00263.00234.00BadA 3144.00<									
A 302 12.00 36.00 0.00 8.00 3456.00 210.00 240.00 Bad A 303 2.00 36.00 0.00 8.00 576.00 230.00 260.00 Bad A 304 4.00 36.00 0.00 8.00 1152.00 240.00 260.00 Bad A 305 4.00 36.00 0.00 8.00 1152.00 240.00 240.00 Bad A 306 4.00 36.00 0.00 8.00 1152.00 221.00 251.00 Bad A 306 4.00 36.00 0.00 8.00 1152.00 231.00 261.00 Bad A 308 4.00 36.00 0.00 8.00 1152.00 234.00 264.00 Bad A 310 4.00 36.00 0.00 8.00 1152.00 234.00 264.00 Bad A 311 4.00 36.00 0.00 8.00 1152.00 204.00 234.00 Bad <t< td=""><td></td><td></td><td></td><td></td><td></td><td></td><td></td><td></td><td></td></t<>									
A 3032.0036.000.008.00576.00230.00260.00BadA 3044.0036.000.008.001152.00240.00270.00BadA 3054.0036.000.008.001152.00210.00240.00BadA 3064.0036.000.008.001152.00210.00251.00BadA 3074.0036.000.008.001152.00232.00262.00BadA 3084.0036.000.008.001152.00231.00261.00BadA 3094.0036.000.008.001152.00234.00264.00BadA 3104.0036.000.008.001152.00210.00241.00BadA 3114.0036.000.008.001152.00234.00241.00BadA 3124.0036.000.008.001152.00207.00237.00BadA 3134.0036.000.008.001152.00207.00237.00BadA 3144.0036.000.008.001152.00204.00234.00BadA 3154.0036.000.008.001152.00204.00234.00BadA 3134.0036.000.008.001152.00204.00234.00BadA 3144.0036.000.008.001152.00284.00234.00BadA 3154.00 <td></td> <td></td> <td></td> <td></td> <td></td> <td></td> <td></td> <td></td> <td></td>									
A 3044.0036.000.008.001152.00240.00270.00BadA 3054.0036.000.008.001152.00210.00240.00BadA 3064.0036.000.008.001152.00221.00251.00BadA 3074.0036.000.008.001152.00221.00251.00BadA 3084.0036.000.008.001152.00231.00262.00BadA 3094.0036.000.008.001152.00234.00264.00BadA 3104.0036.000.008.001152.00201.00244.00BadA 3114.0036.000.008.001152.0029.0029.00BadA 3124.0036.000.008.001152.00207.0029.00BadA 3134.0036.000.008.001152.00204.00234.00BadA 3144.0036.000.008.001152.00204.00234.00BadA 3154.0036.000.008.001152.00204.00234.00BadA 3154.0036.000.008.001152.00263.00234.00BadA 3154.0036.000.008.001152.00264.00BadA 3164.0036.000.008.001152.00248.00278.00BadA 3174.0036.00<									
A 305 4.00 36.00 0.00 8.00 1152.00 210.00 240.00 Bad A 306 4.00 36.00 0.00 8.00 1152.00 221.00 251.00 Bad A 307 4.00 36.00 0.00 8.00 1152.00 232.00 262.00 Bad A 308 4.00 36.00 0.00 8.00 1152.00 232.00 261.00 Bad A 308 4.00 36.00 0.00 8.00 1152.00 231.00 261.00 Bad A 309 4.00 36.00 0.00 8.00 152.00 234.00 264.00 Bad A 310 4.00 36.00 0.00 8.00 1152.00 201.00 241.00 Bad A 311 4.00 36.00 0.00 8.00 1152.00 207.00 237.00 Bad A 313 4.00 36.00 0.00 8.00 1152.00 204.00 234.00 Bad <td< td=""><td></td><td></td><td></td><td></td><td></td><td></td><td></td><td></td><td>Bad</td></td<>									Bad
A 306 4.00 36.00 0.00 8.00 1152.00 221.00 251.00 Bad A 307 4.00 36.00 0.00 8.00 1152.00 232.00 262.00 Bad A 308 4.00 36.00 0.00 8.00 1152.00 231.00 262.00 Bad A 308 4.00 36.00 0.00 8.00 1152.00 231.00 261.00 Bad A 309 4.00 36.00 0.00 8.00 576.00 234.00 264.00 Bad A 310 4.00 36.00 0.00 8.00 1152.00 201.00 241.00 Bad A 311 4.00 36.00 0.00 8.00 1152.00 209.00 239.00 Bad A 312 4.00 36.00 0.00 8.00 1152.00 207.00 237.00 Bad A 313 4.00 36.00 0.00 8.00 1152.00 204.00 244.00 Bad <td< td=""><td></td><td></td><td></td><td></td><td></td><td></td><td></td><td></td><td></td></td<>									
A 307 4.00 36.00 0.00 8.00 1152.00 232.00 262.00 Bad A 308 4.00 36.00 0.00 8.00 1152.00 231.00 261.00 Bad A 309 4.00 36.00 2.00 8.00 576.00 234.00 261.00 Bad A 310 4.00 36.00 0.00 8.00 1152.00 211.00 241.00 Bad A 311 4.00 36.00 0.00 8.00 1152.00 209.00 239.00 Bad A 311 4.00 36.00 0.00 8.00 1152.00 209.00 239.00 Bad A 312 4.00 36.00 0.00 8.00 1152.00 207.00 237.00 Bad A 313 4.00 36.00 0.00 8.00 1152.00 204.00 234.00 Bad A 313 4.00 36.00 0.00 8.00 1152.00 287.00 317.00 Bad <td< td=""><td></td><td></td><td></td><td></td><td></td><td>1152.00</td><td></td><td></td><td>Bad</td></td<>						1152.00			Bad
A 308 4.00 36.00 0.00 8.00 1152.00 231.00 261.00 Bad A 309 4.00 36.00 2.00 8.00 576.00 234.00 264.00 Bad A 310 4.00 36.00 0.00 8.00 1152.00 211.00 244.00 Bad A 311 4.00 36.00 0.00 8.00 1152.00 209.00 293.00 Bad A 312 4.00 36.00 0.00 8.00 1152.00 207.00 237.00 Bad A 313 4.00 36.00 0.00 8.00 1152.00 204.00 234.00 Bad A 313 4.00 36.00 0.00 8.00 1152.00 204.00 234.00 Bad A 314 4.00 36.00 0.00 8.00 1152.00 284.00 36.00 Bad A 315 4.00 36.00 0.00 8.00 1152.00 283.00 312.00 Bad	A 306	4.00	36.00	0.00	8.00	1152.00	221.00	251.00	Bad
A 3084.0036.000.008.001152.00231.00261.00BadA 3094.0036.002.008.00576.00234.00264.00BadA 3104.0036.000.008.001152.00211.00241.00BadA 3114.0036.000.008.001152.00209.00293.00BadA 3124.0036.000.008.001152.00207.00237.00BadA 3134.0036.000.008.001152.00204.00234.00BadA 3144.0036.000.008.001152.00204.00234.00BadA 3154.0036.000.008.001152.00204.00234.00BadA 3144.0036.000.008.001152.00204.00234.00BadA 3154.0036.000.008.001152.00263.00312.00BadA 3164.0036.000.008.001152.00282.00312.00BadA 3174.0036.000.008.001152.00248.00278.00BadA 3184.0036.000.008.001152.00248.00278.00BadA 3194.0036.000.008.001152.00248.00278.00BadA 3194.0036.000.008.001152.00248.00278.00BadA 3194.00 <td>A 307</td> <td>4.00</td> <td>36.00</td> <td>0.00</td> <td>8.00</td> <td>1152.00</td> <td>232.00</td> <td>262.00</td> <td>Bad</td>	A 307	4.00	36.00	0.00	8.00	1152.00	232.00	262.00	Bad
A 310 4.00 36.00 0.00 8.00 1152.00 211.00 241.00 Bad A 311 4.00 36.00 0.00 8.00 1152.00 209.00 239.00 Bad A 312 4.00 36.00 0.00 8.00 1152.00 207.00 237.00 Bad A 312 4.00 36.00 0.00 8.00 1152.00 207.00 237.00 Bad A 313 4.00 36.00 0.00 8.00 1152.00 204.00 234.00 Bad A 314 4.00 36.00 0.00 8.00 1152.00 204.00 234.00 Bad A 315 4.00 36.00 0.00 8.00 1152.00 287.00 317.00 Bad A 316 4.00 36.00 0.00 8.00 1152.00 282.00 312.00 Bad A 317 4.00 36.00 0.00 8.00 1152.00 248.00 278.00 Bad <t< td=""><td>A 308</td><td>4.00</td><td>36.00</td><td>0.00</td><td>8.00</td><td>1152.00</td><td>231.00</td><td>261.00</td><td>Bad</td></t<>	A 308	4.00	36.00	0.00	8.00	1152.00	231.00	261.00	Bad
A 310 4.00 36.00 0.00 8.00 1152.00 211.00 241.00 Bad A 311 4.00 36.00 0.00 8.00 1152.00 209.00 239.00 Bad A 312 4.00 36.00 0.00 8.00 1152.00 207.00 237.00 Bad A 312 4.00 36.00 0.00 8.00 1152.00 207.00 237.00 Bad A 313 4.00 36.00 0.00 8.00 1152.00 204.00 234.00 Bad A 314 4.00 36.00 0.00 8.00 1152.00 204.00 234.00 Bad A 315 4.00 36.00 0.00 8.00 1152.00 287.00 317.00 Bad A 316 4.00 36.00 0.00 8.00 1152.00 282.00 312.00 Bad A 317 4.00 36.00 0.00 8.00 1152.00 248.00 278.00 Bad <t< td=""><td>A 309</td><td>4.00</td><td>36.00</td><td>2.00</td><td>8.00</td><td></td><td>234.00</td><td>264.00</td><td>Bad</td></t<>	A 309	4.00	36.00	2.00	8.00		234.00	264.00	Bad
A 311 4.00 36.00 0.00 8.00 1152.00 209.00 239.00 Bad A 312 4.00 36.00 0.00 8.00 1152.00 207.00 237.00 Bad A 313 4.00 36.00 0.00 8.00 1152.00 204.00 234.00 Bad A 313 4.00 36.00 0.00 8.00 1152.00 204.00 234.00 Bad A 314 4.00 36.00 0.00 8.00 1152.00 204.00 234.00 Bad A 315 4.00 36.00 0.00 8.00 1152.00 287.00 317.00 Bad A 316 4.00 36.00 0.00 8.00 1152.00 287.00 312.00 Bad A 317 4.00 36.00 0.00 8.00 1152.00 282.00 312.00 Bad A 318 4.00 36.00 0.00 8.00 1152.00 248.00 278.00 Bad <t< td=""><td></td><td></td><td></td><td></td><td></td><td></td><td></td><td></td><td></td></t<>									
A 312 4.00 36.00 0.00 8.00 1152.00 207.00 237.00 Bad A 313 4.00 36.00 0.00 8.00 1152.00 204.00 234.00 Bad A 313 4.00 36.00 0.00 8.00 1152.00 204.00 234.00 Bad A 314 4.00 36.00 0.00 8.00 1152.00 204.00 234.00 Bad A 315 4.00 36.00 0.00 8.00 1152.00 287.00 317.00 Bad A 316 4.00 36.00 0.00 8.00 1152.00 263.00 293.00 Bad A 317 4.00 36.00 0.00 8.00 1152.00 282.00 312.00 Bad A 318 4.00 36.00 0.00 8.00 1152.00 248.00 278.00 Bad A 319 4.00 36.00 0.00 8.00 1152.00 248.00 278.00 Bad <t< td=""><td></td><td></td><td></td><td></td><td></td><td></td><td></td><td></td><td></td></t<>									
A 313 4.00 36.00 0.00 8.00 1152.00 204.00 234.00 Bad A 314 4.00 36.00 0.00 8.00 1152.00 204.00 234.00 Bad A 314 4.00 36.00 0.00 8.00 1152.00 204.00 234.00 Bad A 315 4.00 36.00 0.00 8.00 1152.00 287.00 317.00 Bad A 316 4.00 36.00 0.00 8.00 1152.00 263.00 293.00 Bad A 317 4.00 36.00 0.00 8.00 1152.00 282.00 312.00 Bad A 318 4.00 36.00 0.00 8.00 1152.00 284.00 278.00 Bad A 318 4.00 36.00 0.00 8.00 1152.00 242.00 278.00 Bad A 319 4.00 36.00 0.00 8.00 1152.00 242.00 278.00 Bad <t< td=""><td></td><td></td><td></td><td></td><td></td><td></td><td></td><td></td><td></td></t<>									
A 314 4.00 36.00 0.00 8.00 1152.00 204.00 234.00 Bad A 315 4.00 36.00 0.00 8.00 1152.00 287.00 317.00 Bad A 315 4.00 36.00 0.00 8.00 1152.00 287.00 317.00 Bad A 316 4.00 36.00 0.00 8.00 1152.00 263.00 293.00 Bad A 317 4.00 36.00 0.00 8.00 1152.00 282.00 312.00 Bad A 318 4.00 36.00 0.00 8.00 1152.00 248.00 278.00 Bad A 319 4.00 36.00 0.00 8.00 1152.00 248.00 278.00 Bad A 320 4.00 36.00 0.00 8.00 1152.00 234.00 272.00 Bad		4.00	36.00	0.00	8.00				Bad
A 315 4.00 36.00 0.00 8.00 1152.00 287.00 317.00 Bad A 316 4.00 36.00 0.00 8.00 1152.00 263.00 293.00 Bad A 317 4.00 36.00 0.00 8.00 1152.00 282.00 312.00 Bad A 317 4.00 36.00 0.00 8.00 1152.00 282.00 312.00 Bad A 318 4.00 36.00 0.00 8.00 1152.00 248.00 278.00 Bad A 319 4.00 36.00 0.00 8.00 1152.00 248.00 272.00 Bad A 320 4.00 36.00 0.00 8.00 1152.00 234.00 272.00 Bad									
A 316 4.00 36.00 0.00 8.00 1152.00 263.00 293.00 Bad A 317 4.00 36.00 0.00 8.00 1152.00 282.00 312.00 Bad A 318 4.00 36.00 0.00 8.00 1152.00 248.00 278.00 Bad A 319 4.00 36.00 0.00 8.00 1152.00 248.00 278.00 Bad A 320 4.00 36.00 0.00 8.00 1152.00 234.00 272.00 Bad									
A 317 4.00 36.00 0.00 8.00 1152.00 282.00 312.00 Bad A 318 4.00 36.00 0.00 8.00 1152.00 248.00 278.00 Bad A 319 4.00 36.00 0.00 8.00 1152.00 242.00 272.00 Bad A 320 4.00 36.00 0.00 8.00 1152.00 234.00 264.00 Bad									
A 318 4.00 36.00 0.00 8.00 1152.00 248.00 278.00 Bad A 319 4.00 36.00 0.00 8.00 1152.00 242.00 272.00 Bad A 320 4.00 36.00 0.00 8.00 1152.00 234.00 264.00 Bad									
A 319 4.00 36.00 0.00 8.00 1152.00 242.00 272.00 Bad A 320 4.00 36.00 0.00 8.00 1152.00 234.00 264.00 Bad									
A 320 4.00 36.00 0.00 8.00 1152.00 234.00 264.00 Bad									
A 521 4.00 30.00 0.00 8.00 1152.00 241.00 2/1.00 Bad									
	A 321	4.00	36.00	0.00	8.00	1152.00	241.00	271.00	ваа

References

[1] V. Ediger, G. Kirk, E. Celebi, M. Ucal, C. Kent-Cin, "Turkish public preferences for energy," *Energy Policy*, vol. 120, pp. 492-502, 2018.

[2]"*Turkish Official Gazette*," Feb. 20 2012 [Online]. Available: http://www.resmigazete.gov.tr/eskiler/2012/02/20120225-7.htm. [Accessed: April 23, 2021].

[3]Anonym, "Republic of Turkey Ministry of Energy and Natural Resources," Available:

http://www.enerji.gov.tr/File/?path=ROOT%2f1%2fDocuments %2fSayfalar%2fenver gelisim rapor 2018.pdf. [Accessed: April 14, 2021].

[4] Anonym, "Turkish Statistical Institute (TUIK)," [Online].

Available: <u>http://www.turkstat.gov.tr</u>. [Accessed April 10 2018].
[5] Anonym, "*Republic of Turkey Ministry of Energy and Natural Resource*," [Online]. Available:

http://www.yegm.gov.tr/document/KamuBinalariRaporu 2018.p df. [Accessed: May 01 2018].

[6] I. Berk and V. Ediger. "A historical assessment of Turkey's natural gas import vulnerability," *Energy*, vol. 145, pp. 540-547, 2018.

[7] O. K. Kabakçi, "Evaluation of on-site production possibilities in different building typologies in Turkey within the framework of energy efficiency." [Online] Available: http://www.etkuzmanlari.org/wp-

content/uploads/2018/01/Binalarda-Yerinde-%C3%9Cretim-ve-Enerji-Verimlili%C4%9Fi.pdf. [Accessed: April 10, 2021].

[8] C. Koulamas, A. Kalogeras, R. Pacheco-Torres, J. Casillas, L. Ferrarini, "Suitability analysis of modeling and assessment approaches in energy efficiency in buildings," *Energy and Buildings*, vol. 158, pp. 1662-1682, January 2018.

[9] Anonym, "Thermal Insulation Requirements for Buildings". May 2008. [Online] Available:

https://sayfam.btu.edu.tr/upload/dosyalar/1458664642TS-

825 Standard.pdf [Accessed: April 23, 2018].

[10] L. Yang, K.L. Wang, J.C. Geng, "China's regional ecological energy efficiency and energy saving and pollution abatement potentials: An empirical analysis using epsilon-based measure model," *Journal of Cleaner Production*, vol.194, pp.300-308, 2018.

[11] V. Oikonomou, F. Becchis, L. Steg, D. Russolillo, "Energy saving and energy efficiency concepts for policy making," *Energy Policy*, vol.37, pp. 4787-4796, 2009.

[12] D. Giuliano, "Green Energy Audit of Buildings. A guide for a sustainable energy audit of buildings," Springer-Verlag, London, 2013.

[13] L. F. Cabeza, D. Ürge-Vorsatz, A. Palacios, D. Ürge, C. Barreneche, "Trends in penetration and ownership of household appliances," *Renewable and Sustainable Energy Reviews*, vol. 82, pp.4044-4059, 2018.

[14] A. N. Akpolat, E. Dursun, A. E. Kuzucuoğlu, Y. Yang, F. Blaabjerg, "Performance analysis of a grid-connected rooftop solar photovoltaic system," *Electronics*, vol.8, pp.905, 2019.

[15] J. Windarta, C. Radityatama, E. Handoyo, "Analysis of Energy Consumption Intensity and Electric Power Quality in UNDIP Campus," In Proc. of the 6th Int. 4th International Conference on Energy Conservation and Efficiency (ICECE), Lahore, Pakistan, March 16-17, 2021. **[16]** L. Bellia, M. Borrelli, R. F. De Masi, S. Ruggiero, G. P. Vanoli, "University building: Energy diagnosis and refurbishment design with cost-optimal approach. Discussion about the effect of numerical modelling assumptions," *Journal of Building Engineering*, vol. 18, pp. 1-18, July 2018.

[17] D. Rekioua, S. Belaid, T. Rekioua, "Sizing and technical study of a solar photovoltaic/thermal system: Application in Bejaia area," *Turkish Journal of Electromechanics & Energy*. vol.7(1), pp. 3-14, 2022.

[18] *Marmara University web side* [Online]. Available: http://www.marmara.edu.tr/universite/yerleskeler/ [Accessed May 20. 2018].

[19] B. Tarroja, F. Chiang, A. AghaKouchak, S. Samuelsen, T. Hong, "Translating climate change and heating system electrification impacts on building energy use to future greenhouse gas emissions and electric grid capacity requirements in California," *Applied Energy*, vol. 225 (c), pp. 522-534, 2018.

[20] M. Premrov, V. Z. Leskovar, K. Mihalič, "Influence of the building shape on the energy performance of timber-glass buildings in different climatic conditions," *Energy*, vol. 108. pp.201-211, 2016.

[21] H. Zhou, B. Lin, J. Qi, L. Zheng, Z. Zhang, "Analysis of correlation between actual heating energy consumption and building physics. heating system. and room position using data mining approach," *Energy and Buildings*, vol.166, pp. 73-82, 2018.

[22] F. Alzetto, G. Pandraud, R. Fitton, I. Heusler, H. Sinnesbichler, "QUB: A fast dynamic method for in-situ measurement of the whole building heat loss," *Energy and Buildings*, vol. 174, pp. 124-133, 2018.

[23] M. Zinzi, E. Carnielo, B. Mattoni, "On the relation between urban climate and energy performance of buildings. A three-years experience in Rome, Italy," *Applied Energy*, vol.221, pp.148-160, 2018.

[24] S. Firląg and B. Zawada, "Impacts of airflows. internal heat and moisture gains on accuracy of modeling energy consumption and indoor parameters in passive building," *Energy and Buildings*, vol. 64, pp. 372-383, 2013.

[25] D. A. Chwieduk, "Towards modern options of energy conservation in buildings," *Renewable Energy*, vol. 101, pp. 1194-1202, 2017.

[26] Thermal Insulation Requirements in Buildings, TurkishStandard825,[Online]Available:http://www1.mmo.org.tr/resimler/dosya_ekler/cf3e258fbdf3eb7

_ek.pdf [Accessed: May 15, 2018].

[27] International Organization for Standardization, [Online] Available: https://www.iso.org/standard/40966.html [Accessed May 15, 2018].

[28] M. N. M. Tumbaz, H. T. Mogulkoc, "Profiling energy efficiency tendency: A case for Turkish households," *Energy Policy*, vol. 119, pp. 441-448, 2018.

[29] J. A. Lobão, T. Devezas, J. P. S. Catalão, "Energy efficiency of lighting installations: Software application and experimental validation", *Energy Reports*, vol. 1, pp. 110-115, 2015.

[30] I. Azcarate, J. J. Gutierrez, A. Lazkano, P. Saiz, L. A. Leturiond, "Towards limiting the sensitivity of energy-efficient lighting to voltage fluctuations," *Renewable and Sustainable Energy Reviews*, vol. 59, pp. 1384-1395, 2016.

[31] M. E. Sahin and A. M. Sharaf, "A novel efficient PV ---Battery powered LED lighting scheme," 5th International Istanbul Smart Grid and Cities Congress and Fair (ICSG), Istanbul, Turkey. April 19-21, 2017, pp. 90-94.

A. Kalair, N. Abas, A. R. Kalair, Z. Saleem, N. Khan, [32] "Review of harmonic analysis. modeling and mitigation techniques," Renewable and Sustainable Energy Reviews, vol. 78. pp. 1152-1187, 2017.

[33] A. A. Mansour and O. A. Arafa, "Comparative study of 250W high pressure sodium lamp operating from both conventional and electronic ballast," Journal of Electrical Systems and Information Technology, vol. 1, pp. 234-254, 2014. [34] R. P. Zanardo, J. C. M. Siluk, F. S. Savian, P. S. Schneider, "Energy audit model based on a performance evaluation system," Energy, vol.154, pp.544-552, 2018.

Biographies



Tolga Sönmez was born in 1994 in Fatih. Istanbul. He graduated from Marmara University Faculty of Technology, Department of Electrical and Electronics Engineering in 2019. He continues his career as a Production Planning and Lean Transformation specialist.

E-mail: tolgasonmez27@gmail.com



Secil Varbak Nese received a B.S. degree in Electrical Education from Kocaeli University, Kocaeli, Türkiye, in 2004. The M.S. degree in Electrical Education from the Afyon Kocatepe University, Afyonkarahisar, Türkiye, in 2008, and the Ph.D. degree in Electrical Education from the Marmara University, Istanbul, Türkiye. in 2015. She is

currently an Assistant Professor Dr. at Electrical-Electronics Engineering at Marmara University, Istanbul, Türkiye. Her current research interests include power systems. renewable energy.

E-mail: secil.varbak@marmara.edu.tr



Banu Calis Uslu received a B. Eng. degree in Industrial Engineering, from the Faculty of Engineering at Sakarya University in 2000. The M. Eng. degree in Engineering Management from the Institute of Pure and Applied Sciences, Marmara University in 2008, and the Ph.D. degree in Industrial Engineering from the Institute of Pure and

Applied Sciences, Marmara University, in 2015. She was a postdoctoral researcher at Sheffield Hallam University from 2016 to 2017. Her research interests include optimization theory. simulation. scheduling. and IoT. E-mail: bcalis@marmara.edu.tr



Alper Nabi Akpolat received a B.Sc. degree in Electrical-Electronics engineering and an M.Sc. degree in mechatronics engineering from Firat University, Elazig, Turkiye in 2012 and 2015, respectively. He is currently working as an Assistant Professor in Electrical-Electronics Engineering, at the Faculty of Technology, Marmara University,

Istanbul, Türkiye. Since March 2019, he has been a Guest Ph. D. student for one year with the Department of Energy Technology, Aalborg University, Aalborg Denmark as a part of the YÖK-YUDAB scholarship. His current research interests include renewable energy systems, PV systems, DC microgrids, control of distributed generation systems, neural networks, and applied artificial intelligence in power electronics and power systems. E-mail: <u>alper.nabi@marmara.ed</u>u.tr



Erkan Dursun received the B.Sc. degree (2001), the M.Sc. degree (2006), and Ph.D. degree (2013) in Electric Education, Faculty of Technical Education from Marmara University in Istanbul, Türkiye respectively. From 2010 to 2012 he was visiting fellow UNIDO-ICHET (United Nations Industrial Development Organization-International

Centre for Hydrogen Energy Technologies). From 2012 to 2013 he was a researcher with the Joint Research Center, European Commission, Italy. His research interest includes distributed generation, hybrid power systems, and smart grid, Dr. Dursun has been a senior member of IEEE for years, and also his papers have received more than 600 citations in the SCI database of Thomson Reuters.

E-mail: erkandursun@marmara.edu.tr